

Ferro-Alloys.com

#### DAILY EXPRESS

Wednesday, February 27<sup>th</sup>,2019

Internal journal

Editing department

Silicon series production

information

Editor: Gao Yidan Tel: 010-87760688/811 Email: gaoyidan@ferro-alloys.com Only avaliable for members of Chinese ferro-alloys.com



### **Price information**

Ferrosilicon spot price

Steel Tender price Supply Market Insight Daily Market Industry Chain Activity International Trade Trade Data Coming Events





#### **Coming Events**



#### Price Information--Ferrosilicon Spot Price

Ferrosilicon	Price (RMB/MT)	Up/Down	Area
	6100-6350	-	Inner Mongolia
Si75#	6000-6250	-	Ningxia
5175#	6050-6300	_	Gansu
	6000-6300		Qinghai

Ferrosilicon	Price (RMB/MT)	Up/Down	Area
	5750-6050	-	Inner Mongolia
Si72#	5700-6000	_	Ningxia
5172#	5950-6050		Gansu
	5650-5950		Qinghai

### **Steel Tender Price – Jan.**

**HBIS group** released the tender price of ferrosilicon 75#, the price was RMB 6700/T, the volume was 2720 tons.

**Wuhan steel** released the tender price of ferrosilicon 75#, the price was RMB 6750/T, the volume was1200 tons.

**Zhongxintaifute Stee**l released the tender price of ferrosilicon 75#, the price was RMB 6710/T, the volume was 1020 tons.

**Jinan Steel** released the tender price of ferrosilicon 75#, the price was RMB 6600-6700/T, the volume was 600 tons.

**Xiangtan Steel** released the tender price of ferrosilicon 75#, the price was RMB6700/MT, the volume was 1200 tons.

**Kunming Steel** released the tender price of ferrosilicon 75#, the price was RMB6440-6460/T, the volume was 2100 tons.

# Supply- Market Insight

#### **Supply:**

Sell » Erdos Xijin company supply ferrosilicon 70#,72#,75#, special ferrosilicon (low Al, low Ti, low C ), sales manager Mr. Ning, phone 86-15049433766, 18147786766

Sell» WuhaiJunzheng Group sell ferrosilicon, 72#, 75#

Sell >>>> Tengda Northwest Ferroalloys Group supply silicon, chrome and manganese products

Sell》 Baotou Oma company sell ferrosilicon, Mr. Fang 86-13901139228

Sell》 Sanyuan Zhongtai Company sell ferrosilicon, Mr. Di86-13739507897

Sell》 Zhongwei **Maoye** Metallurgy company sell ferrosilicon Mr. Huang 13629555885

Sell» Ningxia Juhe Silicon Company Mr. Chen 86-13909598844

Sell» Qinghai Wutong Industry Mr. Lee 86-13997034020

Sell» Qinghai Huesheng Ferroalloy Co., Ltd, Mr. Chen 86-18697160185 Sell» Qinghai Fuxin Silicon Mr. Gan 86-18097239888

Sell» Lanzhou Hongye Company high purity ferrosilicon (Si $\geq$ 75% Al<0.1% Ca<0.02%, C<0.02%, Ti<0.05% -0.01% etc.), supply all types of ferrosilicon and size under 0-3 mm, size(10-50mm, 3-10mm)Si 72#powder(0-3mm), Mr. Shi 86-13309408708

Sell» Inner Mongolia Sanwei company Mr. Zhang 86-13614820288

Sell» Zhongwei Dayou Metallurgy company Mr. He 86-18709559808

Sell» Gansu Honest special ferrosilicon Mr. Dai86-13919058339

Sell » Gansu Tianyikuangye company special ferrosilicon, normal ferrosilicon etc, Mr.Zhang 0931-2155553

Sell» Zhongwei Yuexin Steel supply ferrosilicon 72#, 75#, size10-50, 10-80, 50-10mm, Ms Xiao 86-18795356999

Sell» Zhongwei Tianze Metallurgy supply ferrosilicon65#70#72#75#, low Al0.02. Zhang Yue 86-18995453096

Sell» Ningxia Xinkangsheng supply ferrosilicon, carbon raiser etc Mr. Ma **86**-18395094491

Sell» Ningxia Ruitaixiang company supply ferrosilicon 60# 65# 66# 72# 75#Ms Wang 86-15809631594

#### • Market Insight

.

ę.

Currency exchange RMB&USD

Intermediate exchange rate of RMB exchange rate in the inter-bank foreign exchange market: RMB:USD 6.6857

## Statistics of Ferrosilicon Imports in India from January to October in 2017 and 2018

HSC ode₽	Commodity₽	Unit₊	Oct 2017#	Oct 2018¢	%Gr owt h₽	Jan-Oc t 201 7+	Jan-Oc t 201 843	%Gr owt h⇔
7202 1100+>	Fero-Manganese,Carb on Contng>2% By Weight?	KG S 🕫	296+2	1,94 5.064	557. <mark>12</mark> ₽	8,479.1 2+3	9,584.8 5₽	13.0 4ø
7202 1900∉	Other Ferro-Manganese	KG S 🕫	1,77 6.89₽	1,77 6.72¢	-0.0 1+ <sup>2</sup>	18,257. 68#	3,352.7 9¢	-81. 64#
7202 2100¢	Ferro-Silicon	KG S &	468. 849	370. 60	-20. 95₽	1,963.4 0₽	3,427.6 0e	74.5 7₽
7202 2900∉	Other Ferro-Silicon. <sup>37</sup>	KG S &	¢,	Ą	¢	747.00₽	0.4+	-99. 95e
7202 3000₽	Ferro-Silico-Mangane se <sup>o</sup>	KG S @	161@	ę	¢,	3964	÷	ę
7202 4100¢	Ferro-Chromium Carbon Contng>4% By Wt&	KG S ¢	e,	¢J	Ş	1,035.9 5₽	500	-95. 17₽
7202 4900+	Other Ferro-Chromium <sup>42</sup>	KG S ₽	ې	¢.	¢	564.39+	600.00+2	6.310
7202 9200₽	Ferro-Vanadium+ <sup>2</sup>	KG S 👳	ę,	*5	<del>ر</del> ه	e.	e.	ф.
7202 9932₽	Charge-Chrome@	KG S 🕫	ę	1,51 0.66e	تو	7,660.9 0₽	15,349. 440	100. 36e

➡ Country: BRAZIL

 $_{4}$ 

#### Quantity in Thousands+

Count	IY BRAZIL				Qui	multy III 1.	nousands	20	
HSC ode₽	Commodity+3	Unite	Oct 2017¢	Oct 2018¢	%Gr owt h¢	Jan-Oc t 201 7+	Jan-Oc t 201 84	%Gr owt h₽	*
7202 1100¢	Fero-Manganese,Carb on Contng>2% By Weight4	KG S ₽	5400	¢,	43	2,670.0 0¢	27+3	-98. 99₽	
7202 1900∉	Other Ferro-Manganese≠	KG S @	42	¢	4	1080	240	-77. 78₽	1.00
7202 2100¢	Ferro-Silicon Contng>55% Of Silicon#	KG S 🕫	¢.	5004	ø	4	3,300.0 0¢	ę	4
7202 2900∉	Other Ferro-Silicon#	KG S ₽	<b>400</b> ₽	¢	47	3,648.0 0+2	ę	¢	1.0
7202 4100∉	Ferro-Chromium Carbon Contng>4% By Wt&	KG S 🕫	ę	¢	¢	5130	Ş	¢	
7202 4900+	Other Ferro-Chromium4 <sup>3</sup>	KG S 🕫	798. 4₽	сь	¢	2,720.1 7* <sup>2</sup>	312.86	-88. 5¢	
7202 6000∉	Ferro-Nickel₽	KG S 👳	3,22 1.00¢	797₽	-75. 26₽	7,002.1 40	3,974.7 7₽	-43. 23¢	
7202 7000∉	Ferro-Molybdenum+	KG S ₽	đ	đ	÷	ę	7.33₽	¢	1.8
7202 8000↔	Ferro-Tungsten And Ferro-Silico-Tungsten@	KG S ₽	с <del>4</del>	Ç.	تي	2.88*	ę	ę	100
7202 9300⊭	Ferro-Niobium₽	KG S ₽	253. 78₽	125. 91+	-50. 39₽	1,751.4 6+2	1,282.8 9+ <sup>3</sup>	-26. 75¢	
7202 9990₊	Others.	KG S ₽	Ę.	ą	ę.	254.25¢	Ę,	¢.	

*	
10.2	

← Country: RUSSIA

HSC ode∉	Commodity	Unite	Oct	Oct	%Gr owth∂	Jan-Oc t 2017.3	Jan-Oc t 2018+		
ouce			2017@	2018¢	own	t 2017+	1 20104	own	
7202 9931₽	Ferro-Boron	KG S ₽	4	¢	¢	¢.	6+2	÷	
7202	Ferro-Chromium	KG	503.	144.	-71.	4890.7	5553.1	13.5	
4100¢ <sup>3</sup>	Carbon Contng>4% By Wt#	S .₽	47₽	<mark>68</mark> ₽	26¢	20	7₽	4⊷	
7202 6000₽	Ferro-Nickel+	KG S ₽	¢	ę	ę	18.23¢	ę	¢	
7202 9300¢	Ferro-Niobium+?	KG S ₽	Ą	Ş	ę	÷	ø	Ģ	
7202 9922₽	Ferro-Silico-Magnesi um₽	KG S ¢	ę	.e	ę	ę.	φ	ъ.	0.01
7202 3000₽	Ferro-Silico-Mangane se4	KG S + <sup>2</sup>	¢.	¢	¢.	с.	0.01¢	¢	
7202 2100#	Ferro-Silicon Contng>55% Of Silicon∉	KG S ₽	1423@	231@	<mark>-83</mark> . 77₽	11534@	3526#	-69. 43¢	
7202 9200₽	Ferro-Vanadium <sup>47</sup>	KG S ₽	19.2¢	47	¢	<b>48.37</b> ₽	<sup>و</sup> ه	¢	
7202 9100₽	Ferrotitanium And Ferro-Silico-Titamiu m⇔	KG S 🖗	20.4 1+ <sup>2</sup>	ę.	¢	100.62÷	17.87¢	-82. 24+	
7202 4900ø	Other Ferro-Chromium?	KG S ₽	735. 42₽	253. 76₽	-65. 49¢	6090.3 5₽	2708.7 8¢	-55. 52₽	
7202	Other Ferro-Manganese	KG S +	42.Y	4 <sup>2</sup>	e e	160e	0.014	-99. 99₽	
7202 2900₽	Other Ferro-Silicon?	KG S ¢	¢	578₽	¢	51300	2954.0 14	-42. 42+2	

Country:	MALAY	STA
Country.	MALAI	SIA

ų,

Quantity in Thousands₽

	/						in mousuit,	
HS↔	Commodity₽	Uni	Oct	Oct	%Gr	Jan-Oct	Jan-Oct	%Gro
Code₽		t₽	2017₽	2018	owth₽	2017	2018	wth₽
7202	Fero-Mangane	KG	4,889.	1,868.	-61.7	39,186.3	49,638.8	26.67₽
1100₽	se,Carbon	S ₽	06₽	<b>60</b> ₽	8₽	4₽	<b>1</b> @	
	Contng>2%							
	By Weight₽							
7202	Ferro-Silico-M	KG	54₽	¢	¢	1,162.000	2,088.004	7 <b>9.69</b> ₽
3000₽	anganese	S ₽						
7202	Ferro-Silicon	KG	982₽	485.4	-50.5	15,539.6	13,075.5	-15.8
2100	Contng>55%	S ₽		5₽	7₽	10	<b>6</b> ₽	<b>6</b> ⊷
	Of Silicon.							
7202	Other	KG	÷	¢	÷	<b>1</b> @	110₽	10,90
4900₽	Ferro-Chromiu	S ₽						<b>0.00</b> ₽
	m₄⊃							
7202	Other	KG	<b>150</b> ₽	¢	¢.	11,072.0	7,825.00+	-29.3
<b>1900</b> ₽	Ferro-Mangan	S ₽				0⊷		3₽
	ese₊□							
7202	Other	KG	580₽	¢	¢	580₽	2080	-64.1
<b>2900</b> ₽	Ferro-Silicon₽	S ₽						4₽

÷

\*

	ry: Norway		Constant of	1		y in Thous		
HSC ode₽	Commodity.	Unit₽	Oct 2017#	Oct 2018₽	%Gr owt h¢	Jan-Oc t 201 7.0	Jan-Oc t 201 8+2	%Gr owt h∉
7202 1100+3	Fero-Manganese,Carb on Contng>2% By Weight?	KG S ₽	500¢	47	*3 II	1,200.0 0@	500 <i>₽</i>	-58. 33#
7202 50004	Ferro-Silico-Chromiu m <sup>2</sup>	KG S &	¢.	¢	¢	¢.	0.3+	¢.
7202 9922#	Ferro-Silico-Magnesiu m <sup>2</sup>	KG S ₽	¢	ę	ę	84¢	42.0	-500
7202 2100₽	Ferro-Silicon Contng>55% Of Silicon@	KG S ₽	546. 2¢	2450	-55. 140	5,204.7 1+	5,043.6 0+	-3.1+
7202 19004	Other Ferro-Manganese≠	KG S ₽	294ø	ę	Ş	2,247.0 0+2	441¢	-80. 37¢
7202 29004	Other Ferro-Silicon#	KG S @	243. 23¢	સ	42 (4)	2,211.5 2¢	797.98₽	-63. 92₽

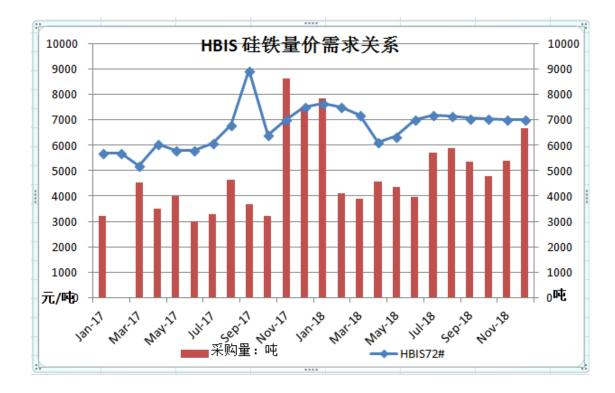
Hebei steel industry profit increased 49.41%YOY

From Jan to Oct, 2018, Hebei province steel industry profits RMB81 billion, increased to 49.41% YOY, the data released: the total production of crude steel was 197.63 million tons from Jan to Oct, 2018, down 1.8% YOY,

Ma steel investment new project about carbon material in Jiexiu city, Shanxi province

In 30 Nov, 2018, MaSteel chemical and Jiexiu Jinghua Carbon Co., Ltd high carbon material signed the ceremony host in Jiexiu Economic Technology Development district, the project total invest the value of RMB2.12 billion, total capacity of 120,000 tons Needle coke and matching tar processing.





Import and Export Statistics of Black Products in November

According to customs statistics, China imported 1.057 million tons of steel, a decrease of 81,000 tons annually, decreased about 7.1%, and imported 86.253 million tons of iron ore, a decrease of 2.146 million tons annually, decreased about 2.4% in November 2018.

From January to November, 12.16 million tons of steel were imported, an increase of 63,000 tons, increased about 0.5%, while 977.891 million tons of iron ore were imported, a decrease of 12.696 million tons, decreased about 1.3%.

In November 2018, China exported 5.298 million tons of steel, a decrease of 0.202 million tons annually, decreased about 3.7%, and exported 0.875 million tons of coke, an increase of 37,000 tons annually, increased about 4.4%.

From January to November, the cumulative export volume of steel products was 63.778 million tons, a decrease of 5.973 million tons, decreased about 8.6%, as for coke was 8.636 million tons, an increase of 1.584 million tons, increased about 22.5%.

#### • Daily Market

#### 27th Feb., 2019 Brief Market Analysis

Ferrosilicon futures main contract 1905 increased slowly after open market, the futures increase to the price of 6070, while the spot market showed stable and the main steel mills plan to purchase.

#### Ferrosilicon futures 1905 contract

1. Futures warehouse: The number of warehouse receipts decreased at 1421, and the warehouse receipts were 7150 tons, of which 2234 were valid for the number of warehouse orders.

2, The futures main force 1905: increase to close around 6068.

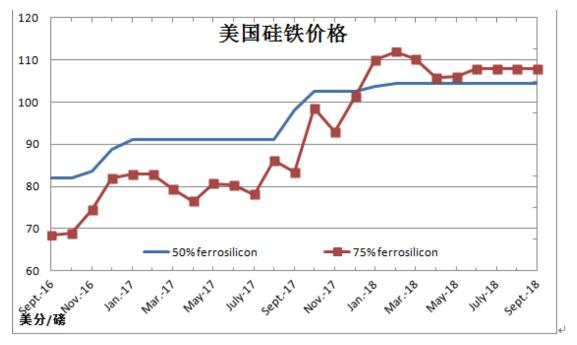
3, The main position: the top 20 positions increase and decrease, performance holding the purchase volume is less than the holding position.

Ferrosiliconf	futures main	contract 190	5 daily	closing price	, the specific
performance a	s follows:				

Date	Closing price	Range %	Settlement Price	Futures trading volume
02-Jan19	5760	-0.62	5742	1206
03-Jan19	5750	+0.14	5776	542
04-Jan19	5768	+0.45	5772	68418
07-Jan19	5796	+0. 42	5782	62830
08-Jan19	5784	+0.03	5794	90024
09-Jan19	5828	+0. 59	5826	66052


11-Jan19	5916	+1.89	5872	95084
14-Jan19	5896	+0. 41	5926	69688
15-Jan19	5834	+0.13	5918	46466
16-Jan19	5902	-0. 27	5922	38140
17-Jan19	5930	+0.14	5926	45108
18-Jan19	6016	+1.52	6002	82078
21-Jan19	5998	-0.07	6020	63816
22-Jan19	6000	-0.33	6002	65302
23-Jan19	6010	+0.07	6008	58952
24-Jan19	6028	+0.33	6008	52904
25-Jan19	6028	+0.33	6052	73562
28-Jan19	6056	+0.07	6054	43694
29-Jan19	5920	-2.21	5970	77194
30-Jan19	6018	+0.80	6006	78388
31-Jan19	6018	+0. 20	6012	43036
01-Feb19	6040	+0. 47	6012	60430
12-Feb19	6084	-1.27	6086	48212
13-Feb19	6006	-1.31	6024	53974
14-Feb19	6004	-0.33	6006	44270
15-Feb19	5968	-0.63	5976	56272
18-Feb19	5930	-0. 77	5976	51676
19-Feb19	5964	-0. 03	5940	38538
20-Feb19	6048	+1.82	5988	68106
21-Feb19	6000	+0. 20	6020	65214
22-Feb19	6030	+0.17	6034	46894
25-Feb19	6032	-0.03	6034	80904
26-Feb19	6068	+0.17	6060	82004

Ferrosilicon price in USA from Jun, 2016 to Aug, 2018



### • Industry Chain Activity

Baotou Steel signed the long term cooperation with 13 companies 27 Nov, 2018, Baotou Steel signed the long term cooperation with 13 companies, which they have a discussions in the AI manufacture, decrease the cost increase the profit and ferroalloy private.



Trade Data

2018日本硅铁进口											
720221000	单位: 吨&1	. <mark>,000日</mark> 元									
地区	中国	俄罗斯	马来西亚	巴西	冰岛	挪威	台湾	法国	不丹	泰国	埃及
累积进口	125654	83828.16	47753.635	31440.02	11066.69	4684.42	2495.818	2417.92	390.61	. 290.05	201.674
累积金额	20233745	13278796	7611738	7057193	2117522	939763	417219	428997	61214	60784	32990
1月数量	11543.25	13570.58	8072.129	3966.5	1143.87	585	1374.548	862.68	200	) 30	160
1月金额	1922706	1969716	1220336	927224	202023	109317	228523	151482	31916	7525	24750
2月数量	13796.67	9878.715	6069.66	5009.3	1451.85	101	359.545	303.9	C	68.05	41.674
2月金额	2447413	1776888	1060663	1090790	263559	25234	75551	45952	C	12873	8240
3月数量	17299.39	8014.31	6519.32	3723.42	2014.18	462.1	100.14	104	C	37	' O
3月金额	2919417	1378805	1156790	835820	349958	76706	15818	15501	C	7953	0
4月数量	18529.16	14618.24	5081.61	3477.3	1974.6	605.05	100.42	249.92	C	67	' O
4月金额	2938879	2348408	852940	742560	362998	109806	14216	41282	C	13234	0
5月数量	22224.61	8727.07	6397.97	3732.6	617	140	501.245	348.02	190.61	. 14	0
5月金额	3460145	1336201	975841	756866	125968	38606	73847	56446	29298	2905	i 0
6月数量	19306.03	14382.51	3609.04	3244.1	1249.1	1623.36	0	498.4	C	23	0
6月金额	2980814	2195492	528729	845264	236632	324128	0	109023	C	4950	0
7月数量	13553.25	4401.004	8762.536	4018.8	1211.4	1067.41	59.92	51	c	) 15	i 0
7月金额	2106325	664189	1310926	923175	265510	228839	9264	9311	c	3307	0
8月数量	9401.65	10235.74	3241.37	4268	1404.69	100.5	0	0	c	36	i o
8月金额	1458046	1609097	505513	935494	310874	27127	0	0	C	8037	' O

2018日本硅铁进口											
720229000	单位: 吨&1,000日元										
地区	中国	俄罗斯	泰国	挪威	巴西	韩国		斯洛文尼 亚	法国	美国	加拿大
累积进口	4524.85	3770	1483.62	417.9	276	201.106	100	38.727	37.909	1.814	0.9
累积金额	858463	649092	308526	85029	27745	47243	15452	13215	13735	1115	391
1月数量	385	69	150.04	40.95	59	37.226	20	0	14	0	0.9
1月金额	75492	10580	29375	8324	5742	8676	2993	0	5337	0	391
2月数量	688.5	1318	216.09	42	38	17.235	0	0	0	0	0
2月金额	135535	273779	43249	9112	3562	4323	0	0	0	0	0
3月数量	491	624	221.08	147	0	17.07	0	0	6	1.814	0
3月金额	80378	125144	44938	29213	0	4183	0	0	2341	1115	0
4月数量	781.8	0	155.08	21	121	37.278	0	0	0	0	0
4月金额	148510	0	30881	4260	12379	8276	0	0	0	0	0
5月数量	565	46	167.08	42	58	17.529	60	13.137	0	0	0
5月金额	99874	6848	33902	8852	6062	4382	9463	4353	0	0	0
6月数量	547.35	1644	221.13	42	0	54.768	20	0	0	0	0
6月金额	110435	222624	48202	8071	0	13344	2996	0	0	0	0
7月数量	281	0	163.04	63	0	0	0	13.934	8	0	0
7月金额	52607	0	36525	13051	0	0	0	5013	2483	0	0
8月数量	785.2	69	190.08	19.95	0	20	0	11.656	9.909	0	0
8月金额	155632	10117	41454	4146	0	4059	0	3849	3574	0	0

